# $3M^{TM}$ Four-Wall Header

## .100" × .100" Latch/Ejector, Straight and Right Angle

- Military (with 3M's 3518 & N3518 polarizing key) and centerbump polarization
- Optional ejector latches
- Mounting holes for securing header to board
- Optional polarizing posts available
- High temperature insulator option suitable for "no lead" soldering operations
- High temperature option suitable for reflow soldering using "paste in hole" techniques
- Solder tail option
- See Regulatory Information Appendix for chemical compliance information

Date Modified: May 19, 2009

TS-0772-J Sheet 1 of 4

### Physical

| Insulator:      |  |
|-----------------|--|
| Material:       | Glass Filled Polyester (PBT) Glass Filled Polyester (PCT) - (High Temp Option) |
| Flammability:   | UL 94V-0   |
| Color:          | Gray (PBT), Beige (PCT), Black (PCT)   |
| <b>Contact:</b> |  |
| Material:       | Copper Alloy   |
| Plating:        |  |
| Underplating:   | Nickel - Overall (See Ordering Information)                                    |
| Wiping Area:    | 30 µ" [ 0.76 µm ] Gold   |
| Solder Tails:   | Tin Lead or Matte Tin (See Ordering Information)                               |
| Marking:        | 3M Logo, Part Identification Number and Orientation Triangle                   |
|                 |  |

### **Electrical**

 $\label{eq:current Rating: 2A (EIA 364-70)} \end{tabular}$  Insulation Resistance: >1 × 10<sup>9</sup> \Omega at 500 V\_{DC} \end{tabular} Withstanding Voltage: 1,000 V\_{RMS} at Sea Level

### Environmental

Temperature Rating:-55°C to +105°CProcess Rating:260°C - (High Temp PCT insulator verson), single pass, (profile per J-STD-020C)<br/>(PBT insulator version), maximum insulator temperature 191°C (solder wave<br/>processonly)Moisture Sensitivity Level:1 (per J-STD-020C) High Temp. (PCT) versions only

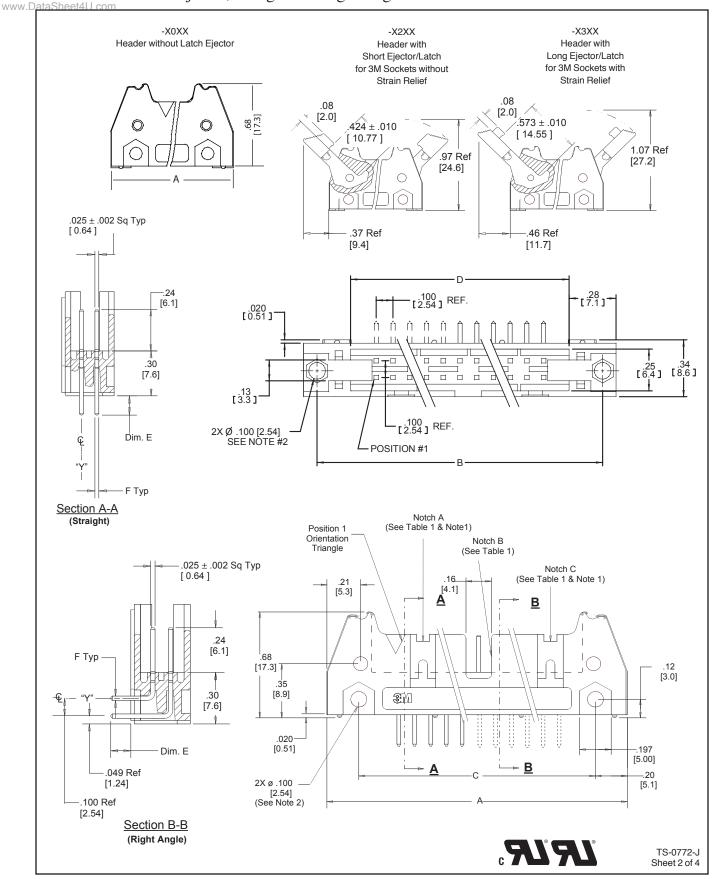
UL File No.: E68080

3000 Series

# 3M<sup>™</sup> Four-Wall Header

### .100" × .100" Latch/Ejector, Straight and Right Angle

3000 Series



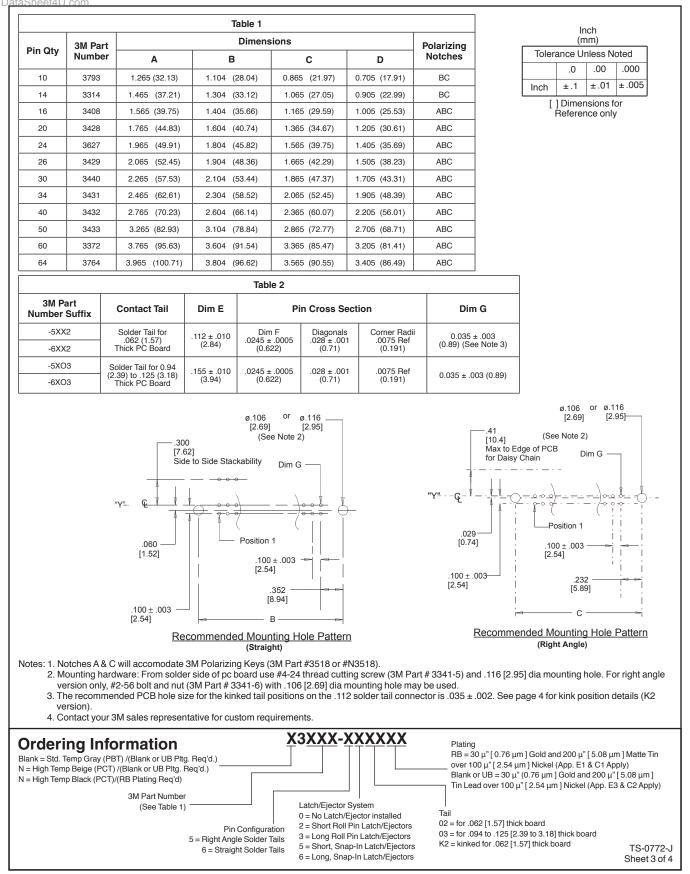
#### ЗМ

Electronic Solutions Division Interconnect Solutions http://www.3M.com/interconnects/ 3M is a trademark of 3M Company. For technical, sales or ordering information call 800-225-5373 www.DataSheet4U.com

# 3M<sup>™</sup> Four-Wall Header

## .100" × .100" Latch/Ejector, Straight and Right Angle

#### 3000 Series



ЗМ

Electronic Solutions Division Interconnect Solutions http://www.3M.com/interconnects/ 3M is a trademark of 3M Company. For technical, sales or ordering information call 800-225-5373 www.DataSheet4U.com

# $3M^{\text{TM}}$ Four-Wall Header

.100" × .100" Latch/Ejector, Straight and Right Angle

#### 3000 Series

### Part Customization

This spec sheet details our standard offering.

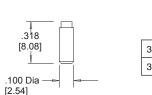
3M has several capabilities that can provide a part tailored to your specific needs. Ask your 3M sales representative or customer service for more details.

Both snap in and roll pin latches may be ordered separately. Snap in and roll style latches are dimensionally and functionally equivalent. If ordering snap-in or roll pin style latches separately, please use the below chart.

|                               | Short Latch | Long Latch | Latch Style | Color |
|-------------------------------|-------------|------------|-------------|-------|
| Standard Temperature<br>(PBT) | 3505-2      | 3505-3     | Roll Pin    | Gray  |
| High Temperature<br>(PCT)     | N3505-2     | N3505-3    | Roll Pin    | Beige |
| High Temperature<br>(PCT)     | N3505-2B    | N3505-3B   | Roll Pin    | Black |
| High Temperature<br>(PPA)     | 3505-30     | 3505-31    | Snap-In     | Gray  |
| High Temperature<br>(PPA)     | N3505-30    | N3505-31   | Snap-In     | Beige |
| High Temperature<br>(PPA)     | N3505-30B   | N3505-31B  | Snap-In     | Black |

• Selective pin removal (ATA or other compatability)

• Wire wrap tails styles



| 8201-4 | LCP | Black |
|--------|-----|-------|
| 8201-5 | PBT | Gray  |

Note: Insert Post into one mounting hardware hole on bottom of header. Set post to protrude .115" [2.92].

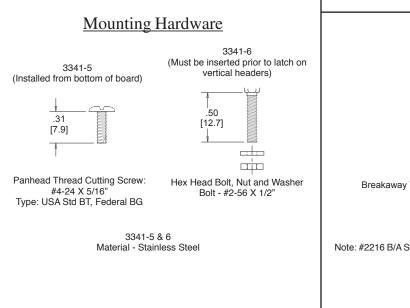
Polarizing Post

| Total Number<br>of Pins | Number of<br>Tails Kinked | Positions Kinked |    |    |    |
|-------------------------|---------------------------|------------------|----|----|----|
| 10                      | 4                         | 3 4 7            |    |    | 8  |
| 14                      | 4                         | 3                | 4  | 11 | 12 |
| 16                      | 4                         | 3                | 4  | 13 | 14 |
| 20                      | 4                         | 3                | 4  | 17 | 18 |
| 24                      | 4                         | 3                | 4  | 21 | 22 |
| 26                      | 4                         | 3                | 4  | 23 | 24 |
| 30                      | 4                         | 5                | 6  | 25 | 26 |
| 34                      | 4                         | 7                | 8  | 27 | 28 |
| 36                      | 4                         | 7                | 8  | 27 | 28 |
| 40                      | 4                         | 7                | 8  | 33 | 34 |
| 50                      | 4                         | 7                | 8  | 43 | 44 |
| 60                      | 4                         | 11               | 12 | 49 | 50 |
| 64                      | 4                         | 11               | 12 | 53 | 54 |

Kinked Tail Detail:

Kink is located .05" below bottom surface of plastic. External radius of kink toward part centerline.

N3518



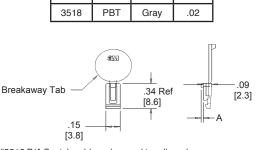
#### Polarizing Keys

Black

LCP

Dim A

.02



Note: #2216 B/A Scotchweld can be used to adhere keys.

TS-0772-J Sheet 4 of 4

Electronic Solutions Division Interconnect Solutions http://www.3M.com/interconnects/

**3**M

3M is a trademark of 3M Company. For technical, sales or ordering information call 800-225-5373 www.DataSheet4U.com

# Regulatory Information Appendix

**3M Electronic Solutions Division/Interconnect** 

## EUROPE

## Appendix E1: European Union RoHS

Directive 2002/95/EC, Restriction of the Use of Certain Hazardous Substances in Electrical & Electronic Equipment, as amended by EU Commission Decision 2005/618/EC.

### This product is RoHS Compliant 2005/95/EC.

"RoHS Compliant 2005/95/EC" means that the product or part ("Product") does not contain any of the substances in excess of the maximum concentration values in EU Directive 2002/95/EC, as amended by Commission Decision 2005/618/EC, unless the substance is in an application that is exempt under EU RoHS. Unless otherwise stated by 3M in writing, this information represents 3M's best knowledge and belief based upon information provided by third party suppliers to 3M.

In the event any product is proven not to conform with 3M's Regulatory Information Appendix, then 3M's entire liability and Buyer's exclusive remedy will be in accordance with the Warranty stated below.

## Appendix E2: European Union RoHS

Directive 2002/95/EC, Restriction of the Use of Certain Hazardous Substances in Electrical & Electronic Equipment, as amended by EU Commission Decision 2005/618/EC.

# This product contains lead in the compliant pin area in excess of the maximum concentration value allowed but is compliant by exemption under EU Commission Decision 2005/747/EC.

"RoHS Compliant 2005/95/EC" means that the product or part ("Product") does not contain any of the substances in excess of the maximum concentration values in EU Directive 2002/95/EC, as amended by Commission Decision 2005/618/EC, unless the substance is in an application that is exempt under EU RoHS. Unless otherwise stated by 3M in writing, this information represents 3M's best knowledge and belief based upon information provided by third party suppliers to 3M.

In the event any product is proven not to conform with 3M's Regulatory Information Appendix, then 3M's entire liability and Buyer's exclusive remedy will be in accordance with the Warranty stated below.

## Appendix E3: European Union RoHS

Directive 2002/95/EC, Restriction of the Use of Certain Hazardous Substances in Electrical & Electronic Equipment as amended by Commission Decision 2005/618/EC.

#### This product contains lead in the solder tail area in excess of the maximum concentration value allowed.

Unless otherwise stated by 3M in writing, this information represents 3M's best knowledge and belief based upon information provided by third party suppliers to 3M.

In the event any product is proven not to conform with 3M's Regulatory Information Appendix, then 3M's entire liability and Buyer's exclusive remedy will be in accordance with the Warranty stated below.

## Appendix E4: European Union RoHS

Directive 2002/95/EC, Restriction of the Use of Certain Hazardous Substances in Electrical & Electronic Equipment, as amended by EU Commission Decision 2005/618/EC, as amended by EU Commission Decision 2005/717/EC, as amended by EU Court of Justice Decision 2008/C 116/04

This product contains decaBDE in the insulating material in excess of the maximum concentration allowed for finished products subject to EU RoHS that are placed on the EU market after June 30, 2008.

Unless otherwise stated by 3M in writing, this information represents 3M's best knowledge and belief based upon information provided by third party suppliers to 3M.

In the event any product is proven not to conform with 3M's Regulatory Information Appendix, then 3M's entire liability and Buyer's exclusive remedy will be in accordance with the Warranty stated below.product Warranty stated below.

### Appendix E5: European Union RoHS

www.DDirective 2002/95/EC, Restriction of the Use of Certain Hazardous Substances in Electrical and Electronic Equipment, as amended by EU Commission Decision 2005/618/EC.

## This product contains lead in excess of the maximum concentration value allowed but is compliant by exemption under Item 6 of the Annex to the Directive.

"RoHS Compliant 2005/95/EC" means that the product or part ("Product") does not contain any of the substances in excess of the maximum concentration values in EU Directive 2002/95/EC, as amended by Commission Decision 2005/618/EC, unless the substance is in an application that is exempt under EU RoHS. Unless otherwise stated by 3M in writing, this information represents 3M's best knowledge and belief based upon information provided by third party suppliers to 3M.

In the event any product is proven not to conform with 3M's Regulatory Information Appendix, then 3M's entire liability and Buyer's exclusive remedy will be in accordance with the Warranty stated below.

## CHINA Appendix C1: China RoHS

Electronic Industry Standard of the People's Republic of China, SJ/T11363-2006, Requirements for Concentration Limits for Certain Hazardous Substances in Electronic Information Products.

This symbol, per Marking for the Control of Pollution Caused by Electronic Information Products, SJ/T11364-2006, means that the product or part **does not** contain any of the following substances in excess of the following maximum concentration values in any homogeneous material: (a) 0.1% (by weight) for lead, mercury, hexavalent chromium, polybrominated biphenyls or polybrominated diphenyl ethers (excluding decaBDE); or (b) 0.01% (by weight) for cadmium. Unless otherwise stated by 3M in writing, this information represents 3M's best knowledge and belief based upon information provided by third party suppliers to 3M.

In the event any product is proven not to conform with 3M's Regulatory Information Appendix, then 3M's entire liability and Buyer's exclusive remedy will be in accordance with the Warranty stated below.

## Appendix C2: China RoHS 🝕



Electronic Industry Standard of the People's Republic of China, SJ/T11363-2006, Requirements for Concentration Limits for Certain Hazardous Substances in Electronic Information Products.

This symbol, per Marking for the Control of Pollution Caused by Electronic Information Products, SJ/T11364-2006, means that the product or part **does** contain a substance, as detailed in the chart below, in excess of the following maximum concentration values in any homogeneous material: (a) 0.1% (by weight) for lead, mercury, hexavalent chromium, polybrominated biphenyls or polybrominated diphenyl ethers (excluding decaBDE); or (b) 0.01% (by weight) for cadmium. Unless otherwise stated by 3M in writing, this information represents 3M's best knowledge and belief based upon information provided by third party suppliers to 3M.

The numerical reference in the symbol above should not be construed as a representation regarding the product's life or an extension of a product warranty. The product warranty is stated below. In the event any product is proven not to conform with 3M's Regulatory Information Appendix, then 3M's entire liability and Buyer's exclusive remedy will be in accordance with the product Warranty stated below.

#### 产品中有毒有害物质或元素的名称及含量 Name and Content of Hazardous Substances or Elements

| 部件名称                     | 有毒有害物质或元素(Hazardous Substances or Elements) |        |        |             |            |              |
|--------------------------|---|--------|--------|-------------|------------|--------------|
| (Part or Component Name) | 铅(Pb)                                       | 汞 (Hg) | 镉 (Cd) | 六价铬(Cr(VI)) | 多溴联苯 (PBB) | 多溴二苯醚 (PBDE) |
| 端子镀层(contact plating)    | ×   | 0      | 0      | 0           | 0          | 0            |

O: 表示该有毒有害物质在该部件所有均质材料中的含量均在SJ/T11363-2006 标准规定的限量要求以下。(Indicates that this hazardous substance contained in all of the homogeneous materials for this part is below the limit requirement in SJ/T11363-2006.)

×: 表示该有毒有害物质至少在该部件的某一均质材料中的含量超出SJ/T11363-2006 标准规定的限量要求。(Indicates that this hazardous substance contained in at least one of the homogeneous materials used for this part is above the limit requirement in SJ/T11363-2006.)

## www.DAppendix C3: China RoHS



Electronic Industry Standard of the People's Republic of China, SJ/T11363-2006, Requirements for Concentration Limits for Certain Hazardous Substances in Electronic Information Products.

This symbol, per Marking for the Control of Pollution Caused by Electronic Information Products, SJ/T11364-2006, means that the product or part does contain a substance, as detailed in the chart below, in excess of the following maximum concentration values in any homogeneous material: (a) 0.1% (by weight) for lead, mercury, hexavalent chromium, polybrominated biphenyls or polybrominated diphenyl ethers (excluding decaBDE); or (b) 0.01% (by weight) for cadmium. Unless otherwise stated by 3M in writing, this information represents 3M's best knowledge and belief based upon information provided by third party suppliers to 3M.

The numerical reference in the symbol above should not be construed as a representation regarding the product's life or an extension of a product warranty. The product warranty is stated below. In the event any product is proven not to conform with 3M's Regulatory Information Appendix, then 3M's entire liability and Buyer's exclusive remedy will be in accordance with the product Warranty stated below.

#### 产品中有毒有害物质或元素的名称及含量 Name and Content of Hazardous Substances or Elements

| 部件名称                     | 有毒有害物质或元素(Hazardous Substances or Elements) |        |        |             |            |              |
|--------------------------|---|--------|--------|-------------|------------|--------------|
| (Part or Component Name) | 铅(Pb)                                       | 汞 (Hg) | 镉 (Cd) | 六价铬(Cr(VI)) | 多溴联苯 (PBB) | 多溴二苯醚 (PBDE) |
| 合金(Metal alloy)          | ×   | 0      | 0      | 0           | 0          | 0            |
|                          |   |        |        |             |            |              |

O:表示该有毒有害物质在该部件所有均质材料中的含量均在SJ/T11363-2006 标准规定的限量要求以下。(Indicates that this hazardous substance contained in all of the homogeneous materials for this part is below the limit requirement in SJ/T11363-2006.) ×:表示该有毒有害物质至少在该部件的某一均质材料中的含量超出SJ/T11363-2006 标准规定的限量要求。(Indicates that this hazardous substance ontained in at least one of the homogeneous materials used for this part is above the limit requirement in SJ/T11363-2006.)

#### **Important Notice**

All statements, technical information, and recommendations related to 3M's products are based on information believed to be reliable, but the accuracy or completeness is not guaranteed. Before using this product, you must evaluate it and determine if it is suitable for your intended application. You assume all risks and liability associated with such use. Any statements related to the product which are not contained in 3M's current publications, or any contrary statements contained on your purchase order shall have no force or effect unless expressly agreed upon, in writing, by an authorized officer of 3M.

#### Warranty: Limited Remedy: Limited Liability.

This product will be free from defects in material and manufacture for a period of 90 days from the time of purchase. 3M MAKES NO OTHER WARRANTIES INCLUDING, BUT NOT LIMITED TO, ANY IMPLIED WARRANTY OF MERCHANTABILITY OR FITNESS FOR A PARTICULAR PURPOSE. If this product is defective within the warranty period stated above, your exclusive remedy shall be, at 3M's option, to replace or repair the 3M product or refund the purchase price of the 3M product. Except where prohibited by law, 3M will not be liable for any indirect, special, incidental or consequential loss or damage arising from this 3M product, regardless of the legal theory asserted.



**3M Electronics Solutions Division** 6801 River Place Blvd. Austin, TX 78726-9000 U.S.A 1-800-225-5373 www.3m.com/interconnects

Please recycle. Printed in USA. © 3M 2008. All rights reserved. RIA-2217A-F